LG N_CON[®] 2 Black

LG325N1K-A5 | LG320N1K-A5 | LG315N1K-A5



325W | 320W | 315W

The LG NeON® 2 is LG's best-selling solar module. The NeON® 2 received the acclaimed 2015 Intersolar AWARD for featuring LG's Cello Technology, which increases power output and reliability and makes the NeON® 2 one of the most powerful and versatile modules on the market.











Feature



Enhanced Performance Warranty

LG NeON® 2 has an enhanced performance warranty. The annual degradation has fallen from -0.6 %/yr to -0.5 %/yr. Even after 25 years, the cell guarantees 2.4 % more output than the previous LG NeON® 2 modules.



High Power Output

Compared with previous models, the LG NeON® 2 Black has been designed to significantly enhance its output efficiency, thereby making it efficient even in limited space.



Roof Aesthetics

LG NeON® 2 Black has been designed with aesthetics in mind, using thinner wires that appear all black at a distance.



Outstanding Durability

With its newly reinforced frame design, LG has extended the warranty of the NeON® 2 from 15 years to 25 years. In addition, LG NeON® 2 can endure a front load up to 6000 Pa, and a rear load up to 5400 Pa.



Improved Performance on Sunny Days

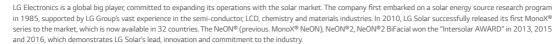
LG NeON® 2 Black now performs better on sunny days, thanks to its improved temperature coefficient.



Near Zero LID (Light Induced Degradation)

The n-type cells used in LG NeON® 2 have almost no boron. This leads to less LID (Light Induced Degradation) right after installation.

About LG Electronics







LG325N1K-A5 | LG320N1K-A5 | LG315N1K-A5

Mechanical Properties

Cells	6 x 10		
Cell Vendor	LG		
Cell Type	Monocrystalline / N-type		
Cell Dimensions	161.7 x 161.7 mm / 6 inches		
# of Busbar	12 (Multi Wire Busbar)		
Dimensions (L x W x H)	1,686 x 1,016 x 40 mm		
	66.38 x 40 x 1.57 in		
Front Load	6,000Pa / 125 psf*		
Rear Load	5,400Pa / 113 psf*		
Weight	18 kg / 39.68 lb		
Connector Type	MC4 (MC), PV-JM601A(JMTHY)		
Junction Box	IP68 with 3 Bypass Diodes		
Cables	1,000 mm x 2 ea / 39.37 in x 2 ea		
Glass	Tempered Glass with AR Coating		
Frame	Anodized Aluminium		

^{*} Please refer to the installation manual for the details.

Certifications and Warranty

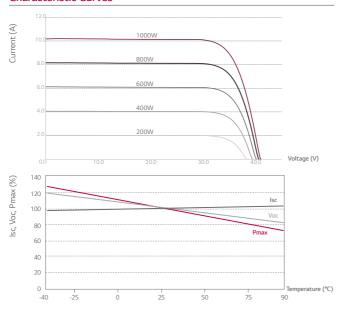
eer ciricacions and vvariancy				
	IEC 61215, IEC 61730-1/-2			
	UL 1703			
Certifications	IEC 61701 (Salt mist corrosion test)			
	IEC 62716 (Ammonia corrosion test)			
	ISO 9001			
Module Fire Performance	Type 2 (UL 1703)			
Fire Rating	Class C (ULC/ORD C 1703, IEC 61730)			
Product Warranty	25 Years			
Output Warranty of Pmax	Linear Warranty*			

^{* 1) 1}st year. 98%, 2) After 1st year. 0.5%p annual degradation, 3) 86% for 25 years

Temperature Characteristics

NOCT	[°C]	45 ± 3
Pmax	[%/°C]	-0.37
Voc	[%/°C]	-0.27
Isc	[%/°C]	0.03

Characteristic Curves



Electrical Properties (STC*)

Model		LG325N1K-A5	LG320N1K-A5	LG315N1K-A5
Maximum Power (Pmax)	[W]	325	320	315
MPP Voltage (Vmpp)	[V]	33.7	33.3	32.9
MPP Current (Impp)	[A]	9.65	9.62	9.58
Open Circuit Voltage (Voc)	[V]	40.9	40.8	40.7
Short Circuit Current (Isc)	[A]	10.23	10.19	10.15
Module Efficiency	[%]	19.0	18.7	18.4
Operating Temperature	[°C]	-40 ~ +90		
Maximum System Voltage	[V]	1000 (UL / IEC)		
Maximum Series Fuse Rating	[A]	20		
Power Tolerance	[%]	0~+3		

^{*} STC (Standard Test Condition): Irradiance 1000 W/m², cell temperature 25 °C, AM 1.5

The nameplate power output is measured and determined by LG Electronics at its sole and absolute discretion.

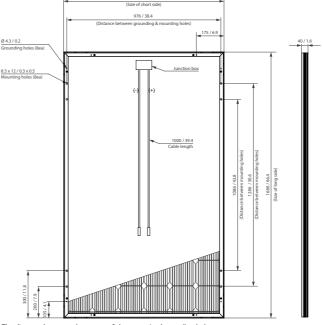
Electrical Properties (NOCT*)

Model			LG325N1K-A5	LG320N1K-A5	LG315N1K-A5
Maximum Power ((Pmax)	[W]	240	236	232
MPP Voltage (Vm	pp)	[V]	31.2	30.8	30.4
MPP Current (Imp	pp)	[A]	7.69	7.67	7.63
Open Circuit Volta	age (Voc)	[V]	38.1	38.0	37.9
Short Circuit Curr	ent (Isc)	[A]	8.23	8.20	8.17

 $^{^\}star$ NOCT (Nominal Operating Cell Temperature): Irradiance 800 W/m², ambient temperature 20 °C, wind speed 1 m/s

Dimensions (mm / inch)





* The distance between the center of the mounting/grounding holes.

DS-N5-60-K-G-F-EN-80308



Product specifications are subject to change without notice.

